


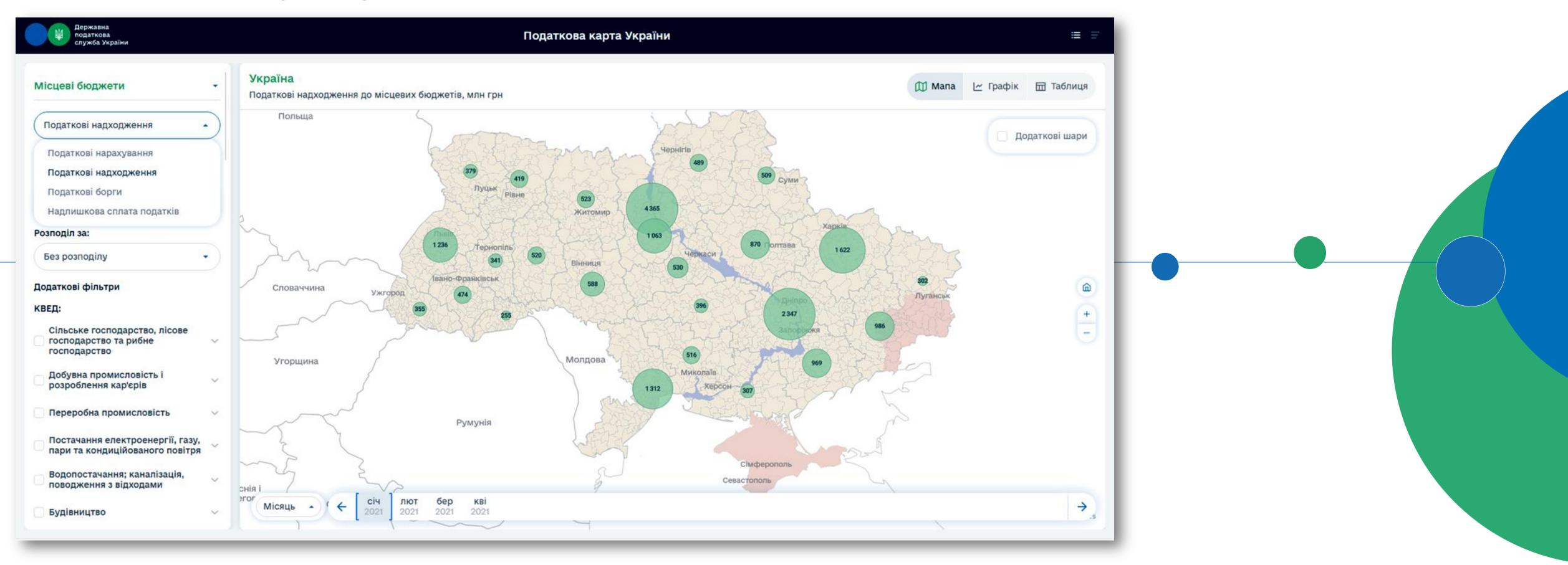
INTERACTIVE TAX MAP OF UKRAINE





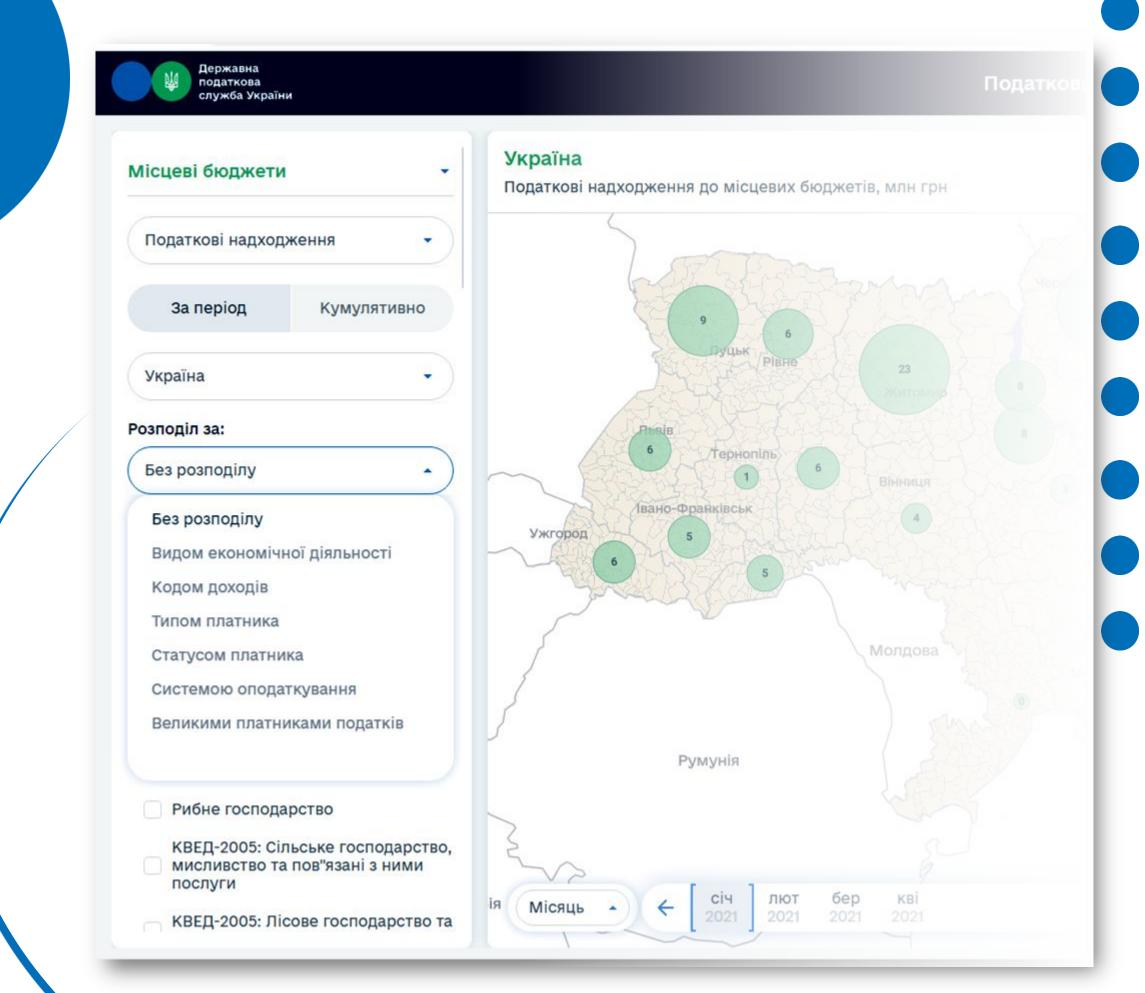


Introduction of the Tax map is a provision of service for citizens and business community which allows to receive up-to-date tax information online at any time without recourse to the STS and its bodies, specifically about the aggregate indicators in terms of paid amounts of tax payments, accrued tax liabilities, amounts of tax debt, overpaid amounts and amounts of payments that are paid and will be accrued in subsequent periods.



Ŵ

Information will be provided in general in Ukraine and in the terms of:

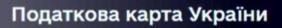


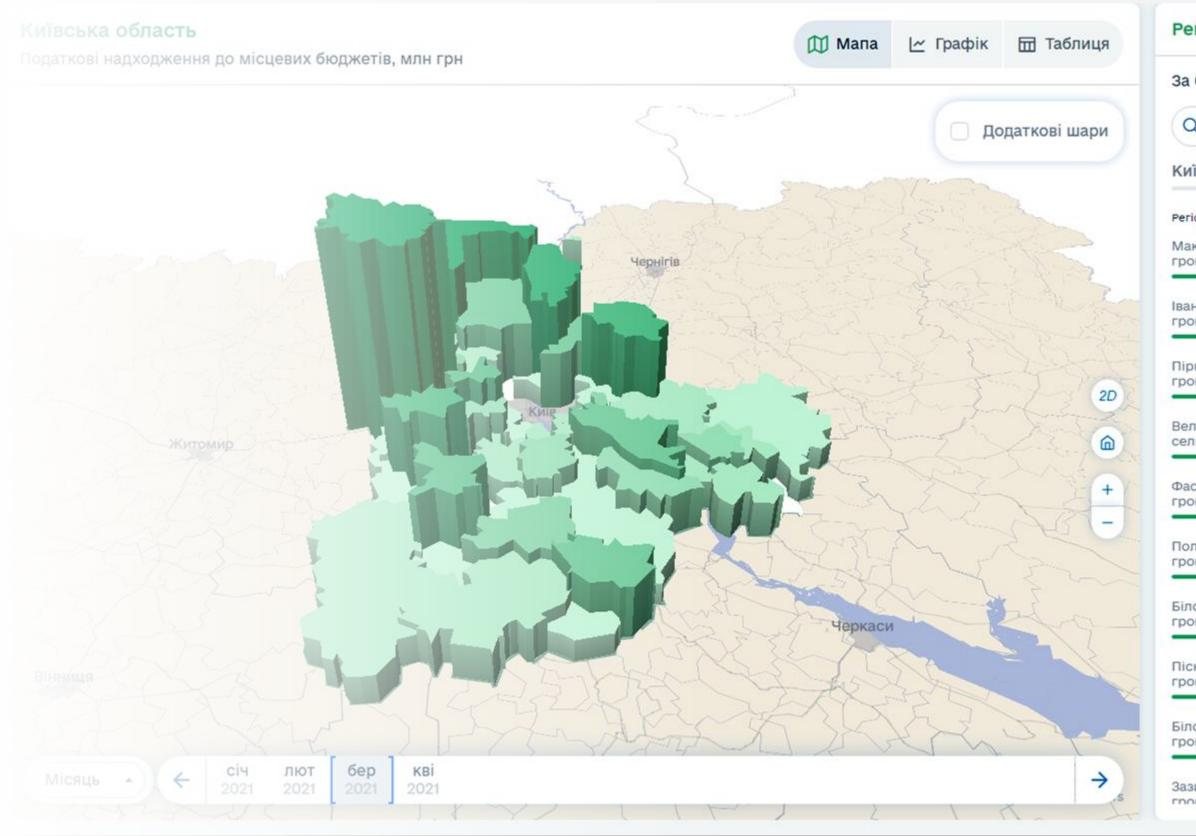
- regions;
- territorial communities;
- types of economic activity;
 - taxes;
- types of budgets;
- taxation systems;
- organizational and legal forms;
- payer's type (individuals and legal entities);
- payer's status (large, medium, small business and non-profit budget institutions).












		≡₹	
ейтинг		×	
а березень 2021 р.			
Q Пошук			
иївська область	12 361 044	-70%	
егіон↓↑	надход. 🕹	Приріст 🕂	
акарівська селищна ромада	2 306 309	-25.9%	
анківська селищна ромада	2 177 675	-179%	
ірнівська сільська ромада	748 998	+37.3%	
еликодимерська елищна громада	705 926	+88.2%	
астівська міська ромада	629 331	+8%	
оліська селищна ромада	626 050	-38.1%	
ілоцерківська міська ромада	581 326	+20.1%	
ісківська селищна ромада	544 016	-83.2%	
ілогородська сільська ромада	431 463	+97.8%	
азимська сільська ромала	409 906	+96.5%	

There is provided functionality to obtain indicators for the reporting date compared to the previous period in the form of graphs and charts







Tax map will be available to users on the web portal of the STS and in open part of the E-Cabinet.

Currently, the State Tax Service of Ukraine conducts testing of developed function/ality.

AVAILABILITY IN THE E-CABINET



